
From Nouns To Referenced Essays: The Ultimate Step-by-Step Guide To Accurate And Effective Research

In the academic world, research is essential. Whether you're writing a paper, giving a presentation, or participating in a debate, you need to be able to find and use credible sources to support your claims. But where do you start? And how can you be sure that the information you're finding is accurate and reliable?

In this guide, we'll walk you through the entire process of writing a referenced essay, from choosing a topic to finding sources to writing your final draft. We'll also provide tips on how to avoid plagiarism and ensure that your work is accurate and credible.



Get It Write!: From Nouns to Referenced Essays, the Ultimate Step-by-Step Guide to Accurate and Effective

Writing. by Leigh Pearson

★★★★ 4.6 out of 5
Language : English
File size : 20124 KB
Screen Reader : Supported
Print length : 163 pages
Lending : Enabled



Step 1: Choose A Topic

The first step in writing a referenced essay is to choose a topic. This can be a challenging task, but it's important to take your time and find a topic that you're interested in and that you can write about in a meaningful way.

Here are a few tips for choosing a topic:

- Start by brainstorming a list of topics that you're interested in.
- Once you have a list of topics, narrow it down by considering your interests, knowledge, and skills.
- Once you have a few potential topics, do some research to see if there
 is enough information available to write a paper on the topic.

Step 2: Find Sources

Once you have a topic, the next step is to find sources. This can be done through a variety of methods, including:

- Using online databases, such as Google Scholar or JSTOR
- Searching the library catalog
- Consulting with a librarian or professor

When you're looking for sources, it's important to keep the following criteria in mind:

- **Credibility**: The source should be credible, meaning that it is written by an expert in the field and that it is based on sound research.
- Relevance: The source should be relevant to your topic and should provide information that you can use in your paper.

 Accessibility: The source should be accessible, meaning that you can find it and obtain it easily.

Step 3: Evaluate Sources

Once you have found a number of sources, the next step is to evaluate them. This means determining whether the sources are credible, relevant, and accessible.

To evaluate a source, ask yourself the following questions:

- Who wrote the source? The author of the source should be an expert in the field and should have a reputation for writing credible work.
- When was the source written? The source should be up-to-date and should reflect the latest research in the field.
- Where was the source published? The source should be published in a reputable journal or book.
- What is the purpose of the source? The purpose of the source should be to inform, educate, or persuade the reader.

Step 4: Write Your Essay

Once you have evaluated your sources, the next step is to write your essay. This involves:

- Developing a thesis statement: The thesis statement is the main argument of your essay. It should be clear, concise, and arguable.
- Writing an: The should provide background information on your topic and introduce your thesis statement.


- Writing body paragraphs: The body paragraphs should develop and support your thesis statement. Each body paragraph should focus on a specific aspect of your argument.
- Writing a: The should summarize your main points and restate your thesis statement.

Step 5: Cite Your Sources

Once you have written your essay, the final step is to cite your sources. This is important for two reasons: it gives credit to the authors whose work you have used, and it allows readers to verify your claims.

There are a number of different citation styles, so be sure to follow the style that is required by your instructor.

Writing a referenced essay can be a daunting task, but it is an important skill to master. By following the steps outlined in this guide, you can write an essay that is accurate, credible, and well-written.




Get It Write!: From Nouns to Referenced Essays, the Ultimate Step-by-Step Guide to Accurate and Effective

Writing. by Leigh Pearson

★★★★★ 4.6 out of 5
Language : English
File size : 20124 KB
Screen Reader : Supported
Print length : 163 pages
Lending : Enabled





How to Choose a Church That's Right for You

Choosing a church can be a daunting task, but it's important to find one that's a good fit for you. Here are a few things to consider when making...



The Unbelievable World of Self-Working Close Up Card Magic: A Comprehensive Guide

Imagine having the power to perform mind-boggling card tricks that leave your audience in awe, without years of practice or complicated...